Wayne HealthCare Campus

Driving Directions

835 Sweitzer Street, Greenville, Ohio 45331

From the North

- Take 118 South
- Turn left on N. Broadway St. (49/121/571)
- At traffic circle, take second exit onto
 S. Broadway St. (49/121)
- Turn right onto W. Fourth St.
- W. Fourth St. turns left and becomes Sweitzer St.
- The hospital will be on your left
- See Campus/Parking Map below

From the South

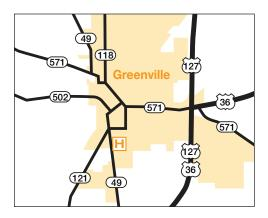
- Take 49 North
- 49 becomes Sweitzer St.
- The hospital will be on your right
- See Campus/Parking Map below

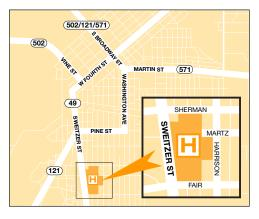
From the East

- Take 36 West
- 36 becomes Martin St. (571)
- Turn left on Washington Ave. (121/49)
- Turn right on Pine St. (121/49)
- Turn left on Sweitzer St. (49)
- The hospital will be on your left
- See Campus/Parking Map below

From the West

- Take 502 East
- 502 becomes Vine St.
- Turn right onto W. Fourth St.
- W. Fourth St. turns left and becomes Sweitzer St. (49)
- The hospital will be on your left
- See Campus/Parking Map below





Campus/Parking Map



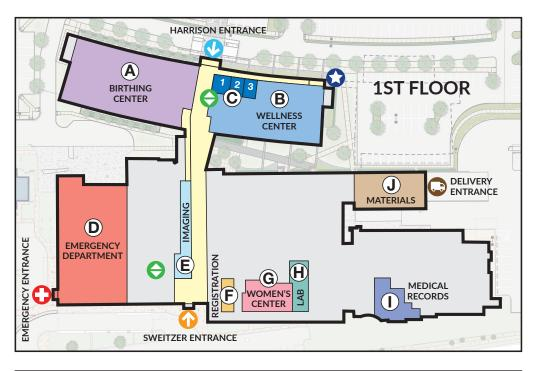
MAP KEY

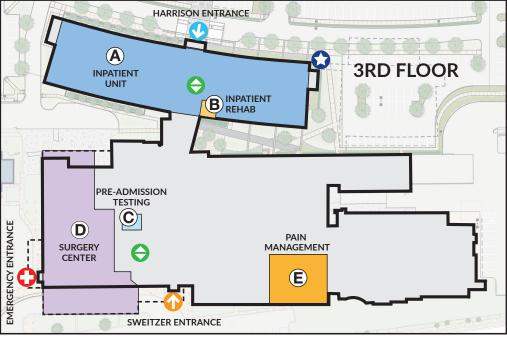
- Emergency Dept.
- Public Parking
- Sweitzer Entrance
- Harrison Entrance
- Public Entrance
- Ambulance Entrance
- Physician Parking
- Receiving Dock
- → To Emergency Entrance
- → To Sweitzer Entrance
- To Harrison Entrance
- → To Materials/Delivery Entrance

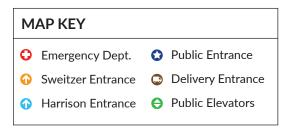


Wayne HealthCare

Building Directory









1ST FLOOR

HARRISON ENTRANCE

- (A) Birthing Center
- **B** Wellness Center
- C Community Rooms 1, 2 & 3

EMERGENCY ENTRANCE

Emergency Department

SWEITZER ENTRANCE

- **E** Imaging
- Registration
- **G** Women's Center
- (H) Outpatient Lab
- Medical Records

DELIVERY ENTRANCE

J Materials/Delivery Entrance

2ND FLOOR

SWEITZER ENTRANCE

Senior Behavioral Health

3RD FLOOR

HARRISON ENTRANCE

- A Inpatient Unit
- B Inpatient Rehab

SWEITZER ENTRANCE

- C Pre-Admission Testing
- **D** Surgery Center
- E Pain Management Center

4TH FLOOR

SWEITZER ENTRANCE

EverHeart Hospice

Sleep Lab